




BILLY PUGH Co., INC.

X-904 (4, 6 or 8 man)

Stretcher Procedures

www.billypugh.com


Excellence in offshore personnel safety






Step #1 – Placing the stretcher inside the X-904.

1. With X-904 in the working position, carry one end of the stretcher in through any opening and out through the adjacent opening. With the center of the stretcher inside the X-904, lower the stretcher to the floor.



2. Vertical grab lines will expand to accommodate the width of the stretcher.





Step #2 – Secure the stretcher.

1. Tie off stretcher using the X-904's outer vertical grab lines.








Excellence in offshore personnel safety www.billypugh.com







www.billypugh.com

Excellence in offshore personnel safety

MODEL-900 SERIES DIMENSIONS

	X-904	X-904-6	X-904-8	X-904-10	X-904-12
Α	20 FT.	20 FT.	20 FT.	b.20 FT.	b.20 FT.
В	67 INS.	79.5 INS.	79.5 INS.		
С	62 INS.	74.5 INS.	74.5 INS.	83 INS.	90 INS.
D	7 FT.				
E	8 FT.				
F	33 FT.				
G	74 INS.	89 INS.	89 INS.	100 INS.	107 INS.
Н	85INS.	100 INS.	100 INS.	111 INS.	118 INS.
- 1	d. 11 FT.				
	1				

NOTES: NET WT 530 LBS.

THE 900 SERIES PERSONNEL TRANSFERS

ARE POWDER COATED